PURCHASING GUIDE THORAPPS ONLINE

SERVICES



REFERENCES

This guide is part of ThorApps product documentation. We encourage you to click through the

links below to learn about purchasing our apps:

- 1. <u>How to apply a promo code</u>
- 2. <u>How to pay for a service subscription</u>
- 3. <u>How to update your payment method</u>
- 4. <u>How to update your payment plan</u>
- 5. How to view your payment history and invoices
- 6. <u>View your usage history</u>

OVERVIEW

When you first install a ThorApps Online Services App, you will be provided with free credit for trial purposes. This is for testing and evaluation purposes and will only last up to 30 days.

When your free credit is consumed, or trial period ends, your subscription will de-activate. You will need to either:

- Arrange for subscription payment
- Uninstall the App
- Contact Us with a strong reason for extending your trial period





This guide will demonstrate how to:

- Access the App's Account Settings page
- Set up your Billing details
- Set up your payment method
- Choose your Payment Plan
- View your Payment History and Invoices
- View your Usage History

This guide uses ThorApps – List Sync Service as an example, but it applies to all ThorApps Online Services apps.

PREREQUISITES

To follow this guide, you will need:

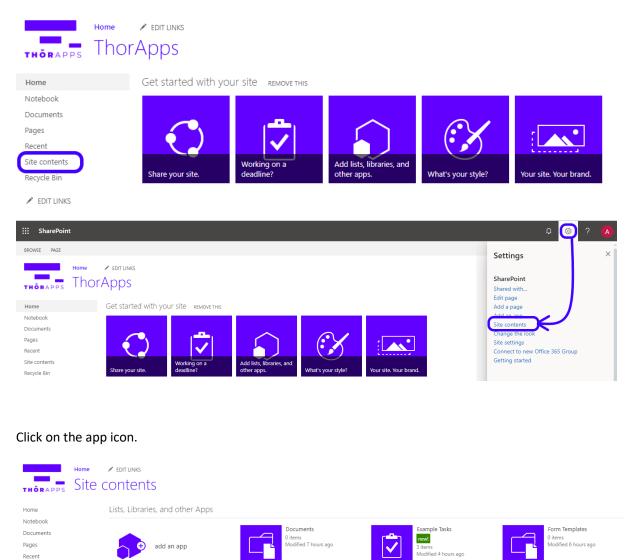
- A computer with internet access
- SharePoint Online site collection administrator rights
- A ThorApps app activated on a SharePoint Online site collection in your O365 tenant
- An understanding of basic SharePoint terminology and navigation





HOW TO PAY FOR A SERVICE SUBSCRIPTION

Open a browser and navigate to the SharePoint Online site collection containing the app. In the Quick Launch menu on the left, click "Site Contents". Alternatively, click the cog icon in the upper right and select "Site Contents".



Site Pages

•

items Iodified 7 hours ago

Click on the cog icon in the upper right and select "Account Settings"

Site Assets

.tems odified 4 hours ago

ThorApps - List Sync Service

Example Tasks

Site contents Recycle Bin



Style Library

items lodified 7 hours ago ThorApps - List Sync Service

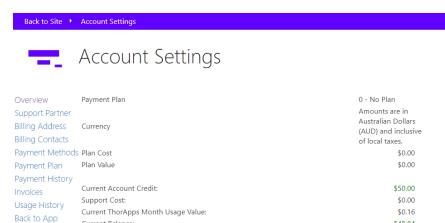
new!



You will be presented with the Account Settings page.

Current Balance:

Lists To Reflect



Usage calculations are 57 minutes old.

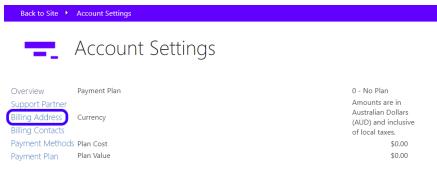
\$49.84





SET UP YOUR BILLING DETAILS

From the Account Settings page, click "Billing Address" in the menu on the left.

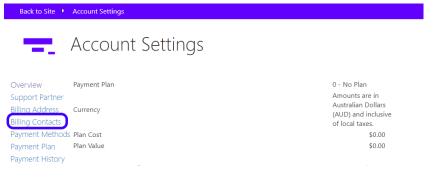


Here, enter the details for your billing address. You can also edit the "Warn at % of Usage Cap" value here.

Back to Site 🔸	Billing Address			
$\Xi_{\rm c}$	Billing A	Address		
Overview			Save	
Support Partner Billing Address	Company Name	tamb		We value your privacy
Billing Contacts Payment Methods Payment Plan	Address line 1 123 Main Rd		Your details are kept confidential and used only for correspondence with you or your organisation. (i.e. printed on your Invoice).	
	Address line 2			You can find details of our privacy policy here.
	City/Suburb	Cityville		
Payment History	Country	AUSTRALIA	•	
Invoices	State/Region	South Australia 🔻		
Usage History Back to App	Post/Zip code	5092)
back to App	Warn at % of Usa	ge Cap		75%

Once you are happy with the details, click "Save" to save them and return to the Account Settings page.

In the Menu on the left, click "Billing Contacts".

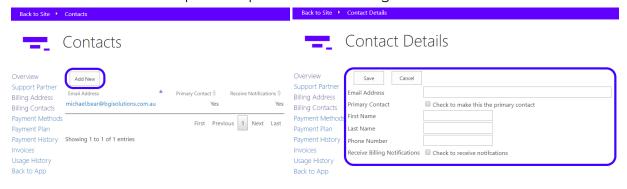




6 of 24

Here you can add new Billing Contacts and edit or delete existing ones. To add a new contact, click "Add New".

Enter the details as required and click "Save" to return to the previous page. Click "Cancel" to return to the previous pace without saving.




To edit the details for an existing contact or delete them, click the listed email address. Enter the new details as required and click "Save" to save and return to the previous page.

Click "Delete" to delete the contact and return to the previous page.

Click "Cancel" to return to the previous page without saving.

Back to Site 🕨 Contac	cts	Back to Site 🕨	Contact Details	
Co	ontacts	Ξ.	Contact Details	
Support Partner Billing Address Billing Contacts Payment Methods Payment Plan	Address Primary Contact Primary Contact Receive Notifications and New Yes Yes First Previous 1 Next Last ing 1 to 1 of 1 entries	Overview Support Partner Billing Address Billing Contacts Payment Method Payment History Invoices Usage History Back to App	Delete Save Cancel Email Address Primary Contact First Name Last Name Phone Number Receive Billing Notifications	michael.bear@bgisolutions.com.au Image: Check to make this the primary contact Jane Doe 0123456789 Image: Check to receive notifications

In the Menu on the left, click "Overview" to return to the Account Settings page.



SET UP OR UPDATE YOUR PAYMENT METHOD

From the Account Settings page, click "Payment Methods"

Back to Site 🔸	Account Settings	
Ξ.	Account Settings	
Overview Support Partner	Payment Plan	0 - No Plan Amounts are in
Billing Address Billing Contacts	Currency	Australian Dollars (AUD) and inclusive of local taxes.
Payment Method	Plan Cost	\$0.00
Payment Plan Payment History	Plan Value	\$0.00

Here, you can add new payment methods or edit existing ones and apply $\ensuremath{\mathsf{Promo}}$ Codes.

To add a new payment method, click "Add New".

Back to Site 🕨	Payment Methods
Ξ.	Payment Methods
Overview Support Partner Billing Address Billing Contacts	Add New Apply Promo Code Effective Date Payment Method No data available in table
Payment Methods	First Previous Next Last
Payment Plan Payment History Invoices	Showing 0 to 0 of 0 entries
Usage History	
Back to App	

Copyright © 2013-2019

www.thorapps.com



To add a new credit card, click "Manage Credit Cards".

Back to Site 🕨 P	ayment Method
- P	Payment Method
Billing Contacts Payment Methods ^P	Save Cancel ffective Date 15 V May V 2019 V ayment Method Credit Card V redit Card V V Manage Credit Cards
Click "Add N	New".
Back to Site 🔸	Credit Cards
Ξ.	Credit Cards
Overview Support Partner Billing Address Billing Contacts Payment Methods	Add New Card Number A Expiny No data available in table First Previous Next Last
Payment Plan Payment History Invoices	Showing 0 to 0 of 0 entries

Copyright © 2013-2019

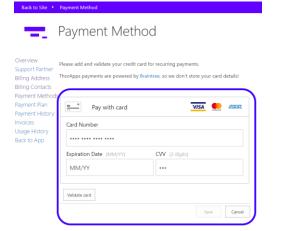
www.thorapps.com

Usage History Back to App

THORAPPS



Enter the credit card details (note: ThorApps doesn't store these details, they are securely stored by Braintree, a subsidiary of PayPal).



Once you are happy with the details, click "Validate card" to ensure they are correct.

Back to Site 🔸	Payment Method
Ξ.	Payment Method
Overview Support Partner Billing Address Billing Contacts	Please add and validate your credit card for recurring payments. ThorApps payments are powered by Braintree, so we don't store your card details!
Payment Method Payment Plan Payment History Invoices	Ending in ••
Usage History Back to App	Save Cancel

Click "Save" to save the credit card details and return to the previous page. Click "Cancel" to return to the previous page without saving.



In the menu on the left, click "Payment Methods".

Back to Site 🔸	Credit Cards
Ξ.	Credit Cards
Overview Support Partner Billing Address Billing Contacts	Add New Card Number Expiry 400934******188104/2020
Payment Methods Payment Plan Payment History	First Previous 1 Next Last Showing 1 to 3 of 3 entries
Invoices Usage History Back to App	

Click "Add New"

Back to App

Back to Site 🔸	Payment Methods
=	Payment Methods
Overview Support Partner Billing Address Billing Contacts Payment Methods Payment Plan Payment History Invoices Usage History	Add New Apply Promo Code Effective Date Payment Method No data available in table
	First Previous Next Last

Copyright © 2013-2019 www.thorapps.com





Set the Effective Date and select a Payment Method and Credit Card from the drop down lists.

Back to Site 🔸 Payment Method	
Payment Method	
Overview Support Partner	
Billing Address Billing Contacts Effective Date	
Payment Method Credit Card V	
	redit Cards
Payment History Invoices	
Usage History	
Back to App	

Once you are happy with the settings, click "Save". You will be returned to the Payment Methods page, with the new Payment Method listed.

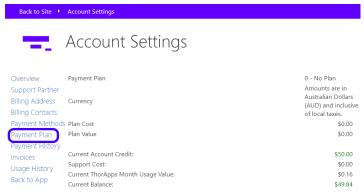
Back to Site 🔸	Payment Methods	
-	Payment Met	hods
Overview Support Partner Billing Address Billing Contacts	Add New Apply Promo Code Effective Date A 2019-05-16	Payment Method Credit Card
Payment Methods Payment Plan Payment History Invoices Usage History Back to App	First Previous Showing 1 to 2 of 2 entries	1 Next Last





CHOOSE OR UPDATE YOUR PAYMENT PLAN

From the Account Settings page, in the Menu on the left, click "Payment Plan".



Here, you can add a new plan, view your plan details and rates, and apply a promo code.

To add a new plan, click "Add New".

Back to Site 🔸	Payment Plan		
=	Payment Pla	IN	
Overview Support Partner Billing Address Billing Contacts Payment Methods Payment Plan Payment History Invoices Usage History Back to App	2019-05-010 - No Plan	Our Rates Price 🔷 Usage O 0 First Previous	0







Choose your plan from the drop-down menu and set the effective date.

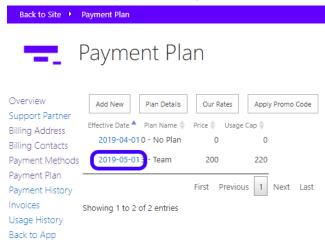
Once you are happy with the plan and effective date, click "Save" to save and return to the previous page. Click "Cancel" to return to the previous page without saving.

Back to Site 🔸	Payment Plan				
=	Payment Plan				
Overview Support Partner Billing Address Billing Contacts Payment Method Payment Plan Payment History Invoices Usage History Back to App	Save Cancel Effective Date S Payment Plan S Payment Plan S D per month - 1 - Trial S D per month - 1 - Trial S D per month - 2 - Colo 200 per month - 3 - Team 400 per month - 4 - Business 800 per month - 5 - Enterprise				
Back to Site 🔸	Payment Plan				
Payment Plan					
Overview Support Partner Billing Address Billing Contacts	Add New Plan Details Our Rates Apply Promo Code Effective Date Plan Name Price Usage Cap 2019-04-010 - No Plan 0 0				
Payment Methods Payment Plan Payment History Invoices Usage History Back to App	2019-05-013 - Team 200 220				
	First Previous 1 Next Last				





To edit or delete a plan, click the plans "Effective Date".



Here, you can delete a plan, or edit its details.

Back to Site 🔸	Payment Plan	
—	Payment Plan	
Overview Support Partner	Delete Save Cancel	
Billing Address Billing Contacts	Effective Date	May ▼ 2019 ▼
Payment Methods	Payment Plan	200 per month - 3 - Team 🔹
Payment Plan		
Payment History		
Invoices		
Usage History		
Back to App		

Once you're happy with your changes, click "Save: to save them and return to the previous page.

Click "Cancel" to return to the previous page without saving any changes.

Click "Delete" (and then "OK" in the confirmation dialog box) to delete the plan and return to the previous page.



To view the various Plan details, click "Plan Details".

Back to S	ite 🔸	Payment Plan
-		Payment Plan
Overview Support Pa Billing Add Billing Coni Payment M Payment Pl Payment H Invoices Usage Histe Back to Ap	ress tacts lethods an istory ory	Add New Plan Details Our Rates Apply Promo Code Effective Date Plan Name Price Usage Cap 2019-05-010 - No Plan 0 0 First Previous 1 Next Last Showing 1 to 1 of 1 entries
Back to Site 🔸		yment Plans Apps Payment Plans
Overview Support Partner Billing Address Billing Contacts Payment Methods Payment History Invoices Usage History Back to App	Close Plan Name 0 - No Plan 1 - Trial 2 - Solo 3 - Team 4 - Business 5 - Enterpris	ie 800 1040
	Plan Name This is the ni Price This is the ar Depending of If you exceed or you will b Usage Cap	First Previous 1 Next Last o 6 of 6 entries ame we have given a plan. mount you will be charged by ThorApps for application usage during the month. on the support agreement you have selected, you may also be charged for support. Her Usage Cap amount (depending on your settings) or uservice will either be deactivated for the month, e charged at the per minute rate for usage exceeding the 'usage cap'.

Click "Close" to return to the previous page.



To view the usage rates for each app, click "Our Rates".

Back to Site 🔸	Payment Plan	
Ξ.	Payment Plan	
Overview Support Partner Billing Address Billing Contacts	Effective Date Plan Name Price	Rates Apply Promo Code Usage Cap 0 0
Payment Method: Payment Plan	S First	Previous 1 Next Last
Payment History	Showing 1 to 1 of 1 entries	
Invoices		
Usage History Back to App		
Back to Site 🕨	Payment Plan	
Overview	Payment Plan	
Support Partner Billing Address	Effective Date App Name	Rate per Minute
Billing Contacts	2017-01-01 Project Sync Service	0.05
Payment Methods	2017-01-01 List Sync Service	0.3
Payment Plan Payment History	2017-01-01 BI Service	1.7
Invoices	2017-01-01 Azure SQL - S1	0.0011
Usage History	2017-01-01 Azure SQL - S0	0.0006
Back to App	2017-10-01 List Sync Service	0.15
	2017-11-01 Project Sync Service	0.01
		First Previous 1 Next Last
	Showing 1 to 7 of 7 entries	

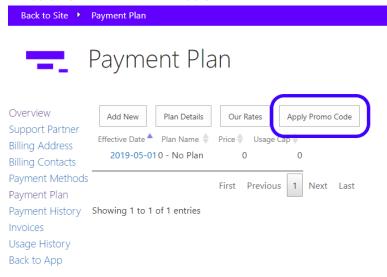
These rates are in Australian Dollars (AUD) and inclusive of local taxes.

Click "Close" to return to the previous page.

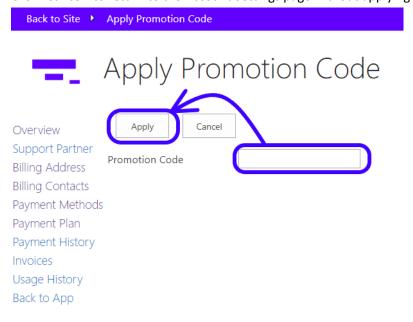


THORAPPS 17 of 24

To apply a promo code, click "Apply Promo Code".



Enter your code and click "Apply" to apply the code and return to the Account Settings page. Click "Cancel" to return to the Account Settings page without applying a code.



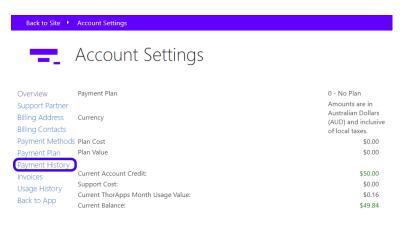
Click "Overview" in the Menu on the left to return to the Account Settings page.

Copyright © 2013-2019 www.thorapps.com



VIEW YOUR PAYMENT HISTORY AND INVOICES

To view your payment history, in the menu on the left, click "Payment History".



To filter the results to those within a date range, enter the dates and click "Apply Filter".

Back to Site 🔸	Payment History
Ξ.	Payment History
Overview	Payment History
Support Partner	Ranging From 1 V May V 2019 V 9 V 30 V
Billing Address Billing Contacts	To 15 • May • 2019 • 9 • 30 • Apply Filter
Payment Methods	Transaction Date 🔺 Type 🍦 Amount
Payment Plan	No data available in table
Payment History Invoices Usage History Back to App	First Previous Next Last

To view your Invoices, click "Invoices" in the Menu on the left.



Back to Site 🔸	Account Settings	
-	Account Settings	
Overview	Payment Plan	0 - No Plan
Support Partner		Amounts are in Australian Dollars
Billing Address Billing Contacts	Currency	(AUD) and inclusive of local taxes.
Payment Method	S Plan Cost	\$0.00
Payment Plan	Plan Value	\$0.00
Payment History		
Invoices	Current Account Credit:	\$50.00
Usage History	Support Cost:	\$0.00
Back to App	Current ThorApps Month Usage Value:	\$0.16
back to App	Current Balance:	\$49.84

To filter the results to those within a date range, enter the dates and click "Apply Filter".

Back to Site 🔸	Invoices
Ξ.	Invoices
Overview	Invoice History
Support Partner	Ranging From 1 V May V 2019 V 9 V 30 V
Billing Address	
Billing Contacts	10 15 ▼ May ▼ 2019 ▼ 9 ▼ 30 ▼ Apply Filter
Payment Methods	Invoice Number 🔺 Invoice Date 🗧 Amount 🔷
Payment Plan	No data available in table
Payment History	- First Previous Next Last
Invoices	Thise Trevious Trexe Ease
Usage History	Showing 0 to 0 of 0 entries
Back to App	

Click "Overview" in the menu on the left to return to the Account Settings page.



VIEW YOUR USAGE HISTORY

Back to Site 🔸 Usage Report

To view your Usage History, click "Usage History" in the menu on the left.

Back to Site 🔸	Account Settings	
-	Account Settings	
Overview Support Partner	Payment Plan	0 - No Plan Amounts are in
Billing Address Billing Contacts	Currency	Australian Dollars (AUD) and inclusive of local taxes.
Payment Method	s Plan Cost	\$0.00
Payment Plan	Plan Value	\$0.00
Payment History Invoices Usage History Back to App	Current Account Credit: Support Cost: Current ThorApps Month Usage Value: Current Balance:	\$50.00 \$0.00 \$0.16 \$49.84

You can filter the results by App, by date range, or by Environment.

Ξ.	Usage Report
view oort Partner g Address	Included App All
g Contacts nent Methods nent Plan	Usage Date (UTC) Environment App Name Rate Total Minutes Cost Row Count First Previous Next Las
ent History es e History	Fish Previous real Las
o App	Filtered Usage Value: \$0.00
	Amounts are in Australian Dollars (AUD) and inclusive of local taxes.

Click "Overview" in the menu on the left to return to the Account Settings page.

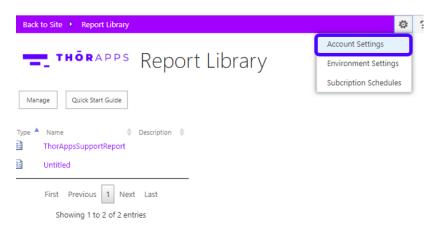




HOW TO APPLY A PROMO CODE

Open a browser and navigate to the SharePoint Online site collection containing the app.

In the Quick Launch menu on the left, click "Site Contents". Alternatively, click the cog icon in the upper right and select "Site Contents".




On the left side menu, choose the "Payment Methods" option.

-	Account Settings	
Overview	Payment Plan	0 - No Plan
Support Partner Billing Address Billing Contacts	Currency	Amounts are in Australian Dollars (AUD) and inclusive of local taxes.
Paymen: Method		\$0.00
Payment Plan	an Value	\$200.00
Payment History	Current Account Credit:	\$50.00
Invoices	Support Cost:	\$0.00
Usage History	Current ThorApps Month Usage Value:	\$96.03
Back to App	Current Balance:	-\$46.03

Usage calculations are 25 minutes old.

Click on "Apply Promo Code".







Payment Methods

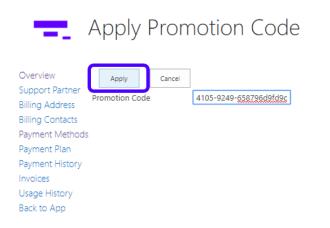
Overview Support Partner Billing Address	Add New Effectiv		oly Pi or 1		nent Met	hod 🌲
Billing Contacts	No data available in table					
Payment Methods			First	Previous	Next	Last
Payment Plan	Showing 0 to 0	of 0 e	entries			
Payment History	-					
Invoices						
Usage History						
Back to App						

Open your email or get your printed promo code. Copy or type the code.



Apply the code on the "Promotion Code" field.

Click "Apply".



Your current account credit will then be updated.

Copyright © 2013-2019 www.thorapps.com



23 of 24

Account Settings

Overview Support Partner Billing Address Billing Contacts Payment Method: Payment Plan Payment History Invoices Usage History Back to App	Payment Plan Currency 5 Plan Cost Plan Value	0 - No Plan Amounts are in Australian Dollars (AUD) and inclusive of local taxes. \$0.00 \$200.00
	Current Account Credit: Support Cost:	\$51.00 \$0.00
	Current ThorApps Month Usage Value: Current Balance:	\$96.38 -\$45.38

Usage calculations are 0 minutes old.

ANY QUESTIONS?

Contact our team of specialists at info@thorapps.com.

Copyright © 2013-2019 www.thorapps.com

